





ultra

Ultra is a modular entrance panel, available with 2-wire or ViP technology, which adapts to all installation requirements. The modular nature of Ultra allows the user to create an external unit to reflect his/her own image, that is capable of adapting to all requirements, from individual homes to large residential complexes. The **Touchscreen**, **Keypad** (which can be used to enter codes to unlock the door) and **Digital Directory** versions provide ideal solutions for easy navigation of complexes encompassing hundreds of apartments. 100% Italian-designed, simple and modern, Ultra is today's entrance panel of the future: one of the products that best expresses Comelit's attitude, encompassing constant research, pushing beyond our own limits and striving for constant improvement.





WIDE-ANGLE CAMERA

up to 160x90° and 2 MP resolution, for perfect vision



IP65

for the utmost resistance to atmospheric agents, chemical corrosion and UV rays



VIP OR 2-WIRE

depending on your requirements



IK08

to cushion any kind of impact



ENERGY SAVING

to safeguard our environment



FLUSH- OR SURFACE-MOUNTED

to fully adapt to site aesthetics



BLUETOOTH PROGRAMMING

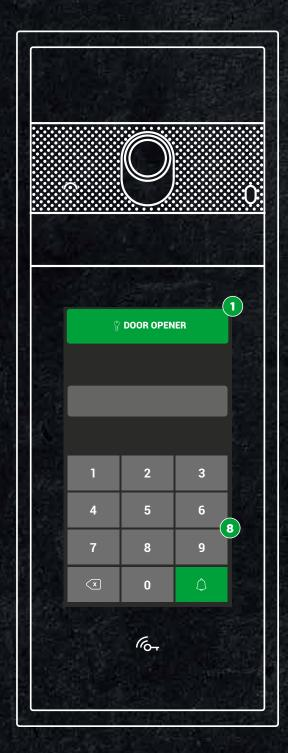
via app or computer



DUAL SPEAKER

for improved audio performance



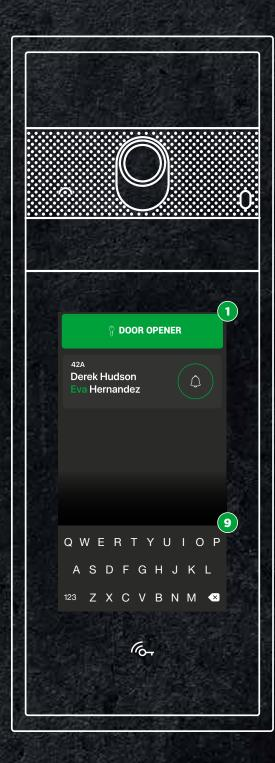


NAME DIRECTORY

In this mode, Ultra can be used to search for a user simply by using a finger to scroll up or down the screen as if it was a smartphone, or by skipping entire pages using the green arrows.

DIRECT CALL

In this mode, which often comes with information forms, simply enter the code for the desired user to start the call.



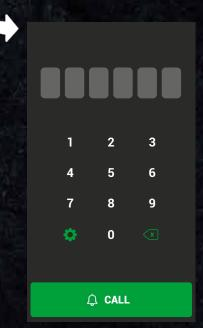
NAME SEARCH

The name search can be set as a call mode or reached through the magnifying glass in directory mode. Simply enter a name - or part of it - to view the corresponding digital button.

3 CALL MODES

With Ultra, we really have thought of everything! Three call modes or layouts designed for every requirement, programmed directly from the entrance panel to find the solution most suited to the site.

Button for opening the screen used to enter the personal code



- 2 Digital button with dual names
- 3 Digital button with single name
- 4 Digital button with logo
- 5 Arrows for scrolling through the directory
- 6 Search QWERTY keyboard
- 7 Symbol for RFID keys
- Numerical keypad for apt code dialing or keypad code to unlock the door.
- 9 Name or apt search by using the QWERTY keyboard.

ultra

THE COMPACT CHOICE

Ultra is also available in a **Digital Directory** version with 3.5" colour display and **backlit mechanical buttons**. It can store up to 1500 names, with the option of **customizing buttons** to make searching quicker or to help access commercial spaces easier with a simple button.

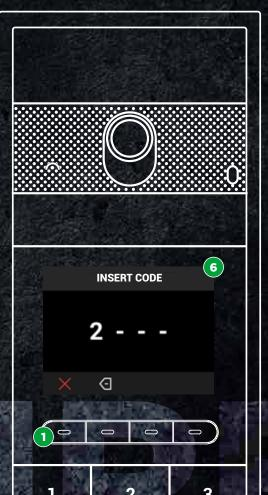
The Digital Directory module works alone and in conjunction with other modules, such as the Number Keypad (which can be used to call the desired internal unit and to open the door using a secret code) or the modules used to read keys and proximity cards.

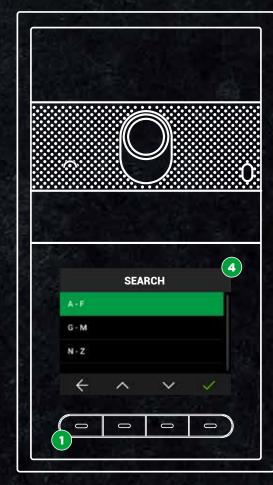
- 1 Physical buttons
- 2 Scrolling directory with buttons
- 3 Call in progress screen
- 4 Search users by alphabetic order
- 5 Search by building
- 6 Lock-release code*
- 7 Opening with proximity reader**














^{*}only available if used in conjunction with keypad **only available if used in conjunction with modules with reader



THE SMARTEST KEYPAD THERE'S EVER BEEN

The innovative module with **number keypad** can be used to enter classic **lock-release codes** and to **make calls** using a code, thereby minimising the number of modules required and consequently limiting costs.

It works in stand-alone mode for the opening of access points, whether paired with just the audio or audio-video module, or with other modules such as the digital directory or proximity reader modules, or in addition to the classic button keypad.




- Enter code and press here to unlock the door.
- 2 Press here to place intercom call
- 3 Proximity reader



- 4 Digital directory
- 5 Classic buttons
- 6 Audio/Video module

6
9
0

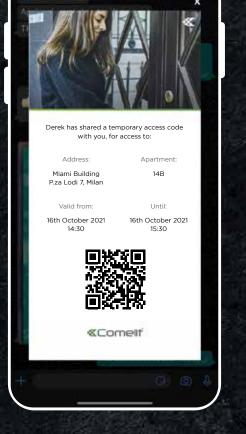








- The Audio/Video module can read the QR code
- The Keypad (like the touchscreen module) can be used to enter the temporary lock-release code
- 3 Button that activates the QR code scanner







NUMERIC CODE



Google play

TEMPORARY CODES

Are you waiting for guests to arrive, and you don't want them ringing the doorbell one after another? Are you away and unable to answer the dog sitter? Generate temporary access codes* for your visitors!

These codes may be classic numeric codes, which can be entered using the touchscreen entrance panel or the keypad, or QR codes which can be scanned directly by the camera on the audio/video module.

They may be enabled for recurring access, or limited to a specific time window, such as the guests of a B&B, for example.

The brands and trade names cited in this publication are the property of their respective owners.

Product dimensions derived from the images are purely indicative.

h

CONTACT YOUR
LOCAL COMELIT
SALES
DEDDESENTATIVE



WITH WOULD ALWAYS

https://pro.comelitgroup.com/en-us/commercial-network



2021 S Myrtle Ave. Monrovia, CA 91016 USA email: info@comelitusa.com









_{05A} Hans Sc Paula Fe

Lisa Van